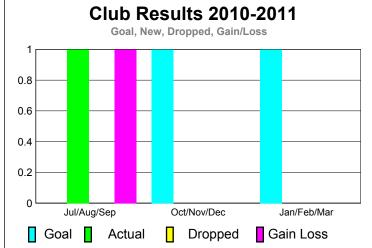
Totals

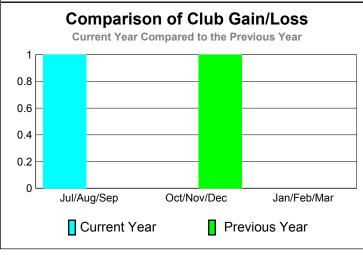
## 2010-2011 GMT Reports for District (or Undistricted) District 31 J

GMT: CARL HARRELL Location: NORTH CAROLINA GMT CA: 1

		Club	<u>Clubs</u> 2009-2010						
		201	2003-2010						
Month	New Club Goal	Actual New <u>Clubs</u>	Actual Dropped <u>Clubs</u>	Gain/ Loss of <u>Clubs</u>	Gain/ Loss of <u>Clubs</u>				
Jul/Aug/Sep	0	1	0	1	0				
Oct/Nov/Dec	1	0	0	0	1				
Jan/Feb/Mar	1	0	0	0	0				

CLURS





## YTD Status Quo Clubs 2010-2011

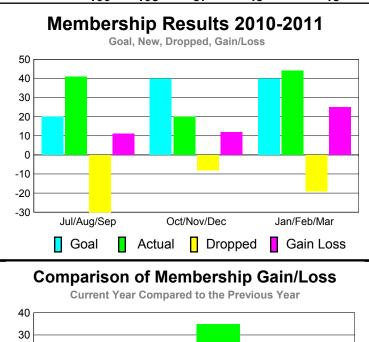
Status Quo Clubs Compared to Status Quo Members

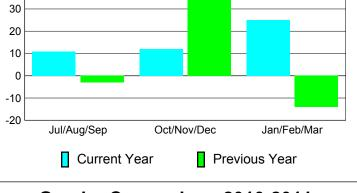
6
4
2
0
-2
-4
-6

Jul/Aug/Sep Oct/Nov/Dec Jan/Feb/Mar

Status Quo Clubs Total Status Quo Members

<u>MEMBERSHIP</u>								
	<u>N</u>	<u> Aember</u>	Membership					
		201	2009-2010					
	Net	Actual	Actual	Gain/	Gain/			
	Memb	New	Dropped	Loss of	Loss of			
Month	Goal	<u>Memb</u>	<u>Memb</u>	<u>Memb</u>	<u>Memb</u>			
Jul/Aug/Sep	20	41	-30	11	-3			
Oct/Nov/Dec	40	20	-8	12	35			
Jan/Feb/Mar	40	44	-19	25	-14			
Totals	100	105	-57	48	18			





## **Gender Comparison 2010-2011**

